Recyclable Materials



New Wheelie Bins

Since June 5, 2017 the Automated Collection Truck has been collecting the new

Printed Paper and Packaging

- Loose newspaper, flyers, catalogues, magazines, no plastic wrapping
- Telephone books, paper back books, books with no hard cover
- Cardboard, boxboard, cartons, paper egg cartons, paper towel rolls
- Paper junk mail, letters, envelopes, brochures, paper bags
- Shredded paper in tied clear plastic bags



Glass Bottles and Jars

- All clear and coloured glass food and beverage containers
- Lids, caps, and corks should be removed
- Labels can stay on
- Organic materials must be emptied



Aluminum and Steel Cans

- Aluminum and steel beverage and food cans
- Clean aluminum foil, plates, and containers
- Empty aerosol containers
- Empty metal paint cans
- All metal lids and caps



Plastic Bottles and Containers

- All clean rigid plastic packaging labeled Athrough A such as containers, bottles, tubs, clam shells
- Grocery and retail bags stuffed in one tied bag
- See important exceptions below



Not Accepted Materials

- · No foam containers of any kind
- No containers or materials previously used for hazardous materials
- No pails or buckets exceeding a twenty (20) litre capacity.
- No biological containers such as plant trays or pots.
- No other household items such as toys, tools, lawn furniture, etc.
- No construction materials such as pipe, hose, tubing, siding, etc.
- * No scrap metal of any kind.



"Wheelie" Bins in Perth East. Using the new bins is as easy as 1-2-3!

Collect all your materials inside your home!

TIP: Gather your recyclable materials using your blue box. See the lid of your new bin for acceptable materials. Use small kitchen catcher type bags around the house to capture waste where ever it is generated.



2 Empty.

1 Collect.

Empty the blue box contents into the Blue recycling bin.

Place your kitchen catcher bags directly in the Black waste bin.

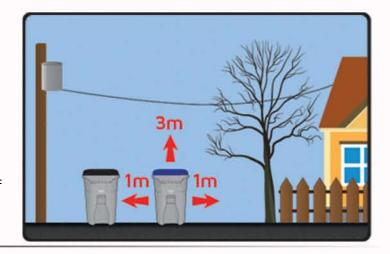
TIP: Place all the recyclable items loose in the bin. Do not bag or tie anything to help us separate better with the exception of plastic bags and shredded paper which should be bagged before being placed in the bin. Trash may be bagged in bags if you wish.



3 Set Out.

Set out your "wheelie" bins at the road when full (or almost)

TIP: The "wheelie" bins should be placed at least 3 feet away from any other objects with the wheels and handle pointing towards the house and the lid opening towards the road. The truck arm can reach up to 12 feet. Rural collection is done on one side of the road only, the same side as always or which ever side the driver leaves the bins.







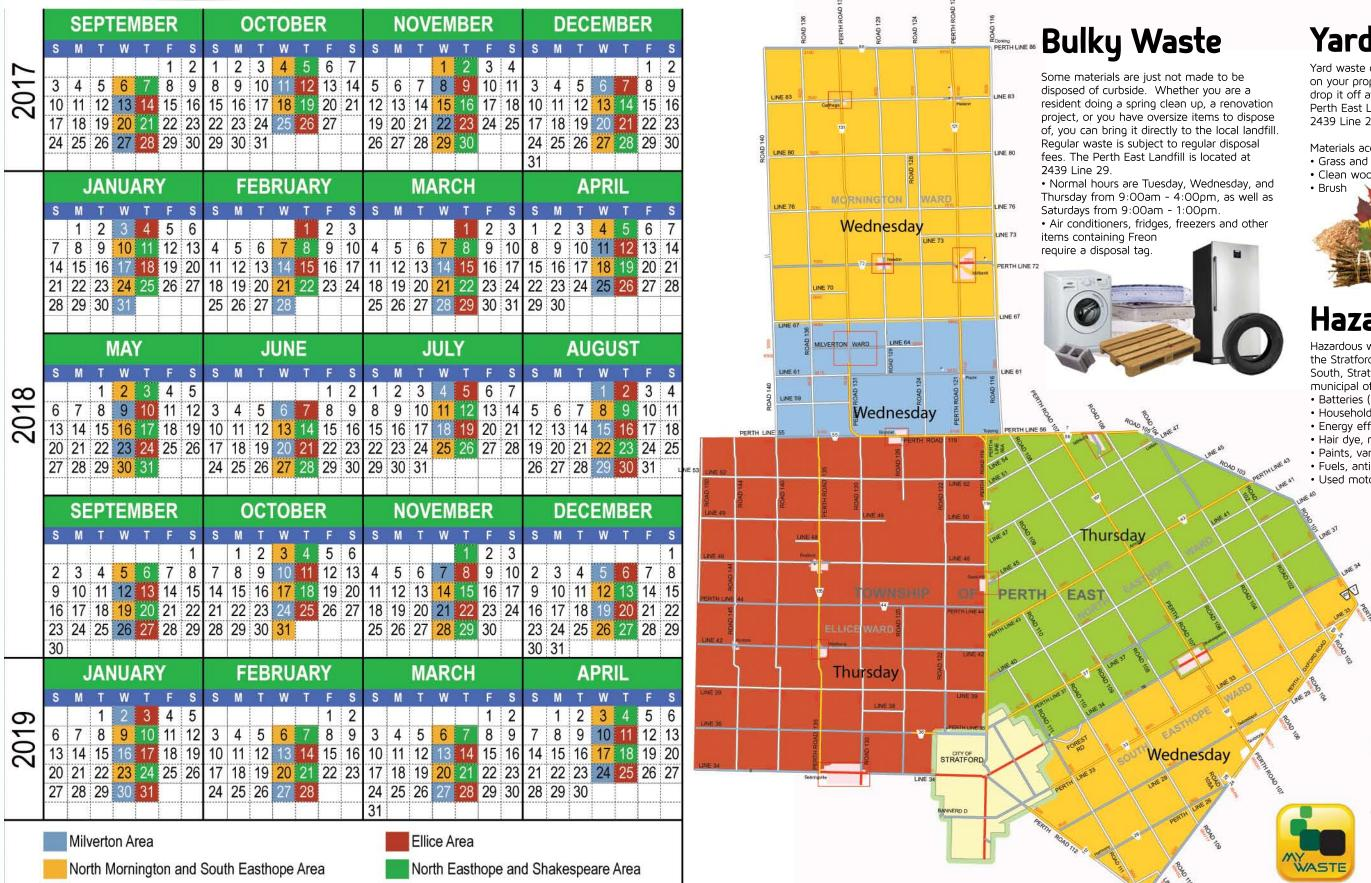








Perth East Waste and Recycling Schedule



Yard & Leaf Waste

on your property or you can drop it off at no charge at the Perth East Landfill located at 2439 Line 29

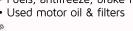
Materials accepted include:

• Grass and leaf clippings Clean wood

Hazardous Waste

Hazardous waste can dropped off at no charge at the Stratford Landfill located 777 Romeo Street South, Stratford. See Perth East website or call the municipal office for dates.

- Batteries (household, rechargeable, automotive)
- · Household cleaners, such as bleach & oven cleaner
- Energy efficient bulbs, fluorescent tubes/bulbs
- · Hair dye, nail polish, nail polish remover
- Paints, varnish, solvents, caulking, glue
- Fuels, antifreeze, brake fluid







Got a Smartphone or Tablet?

You can download the Association's my-waste App to get instant access to all the waste collection schedules that happen in your neighbourhood and in our community. Visit:

www.mv-waste.mobi